# **Janus Remote Communications**




# CellBridge™ Global Cellular Modems





Connect your products to the world!











# Who We Are

Janus Remote Communications provides state-of-the-art wireless products and services, including Custom Design Solutions to the global IoT marketplace

- 20 Years in Business
- Connor-Winfield Parent Company Connor-Winfield Corporation is a privately held, US based electronic product manufacturer incorporated in 1963

# What We Do

Our Products are most often used in Remote Monitoring and Control Applications

- Industrial
- Public Infrastructure
- TeleHealth
- Energy / Utilities
- Transportation
- Building / Construction
- Retail / Consumer







# **CellBridge™ Family**

The Janus CellBridge™ family of Global CAT-M1/NB2 IoT solutions provide our customers with powerful hardware, software and connectivity tools. Quickly and easily integrate "End Device" certified Cellular Modems, Terminals and Gateways into end applications.







# **Global LTE Embedded Modems**



### LTE310SMT v1.00

- Janus SMT Platform (89-Pin LGA)
- 1.02" x 1.38"
- Input Voltage Range2.5 to 5.25Vdc



#### LTE910CF v20.00

- Common Footprint (49-Pin DIP)
- 2.5" x 1.4" x 0.325"
- Input Voltage Range4.75 to 5.25Vdc



### LTE910XF v20.00

- X Footprint (20-Pin DIP)
- 1.14" x 1.3" x 0.256"
- Input Voltage Range3.5 to 5.5 Vdc

Available Now! PTCRB, AT&T, ISED, FCC and Red Certified CellBridge™ LTE Modems Common Features

LTE CAT M1/NB2, End Device Certified, Low Power, Telit OneEdge Tools

LTE Bands: B1, B2, B3, B4, B5, B8, B12, B13, B18, B19, B20, B25, B26, B27, B28, B66, B71 and B85









# What's the Difference Between a Cellular Module and a Modem?

A cellular module is an RF component built using a cellular chipset with minimum required circuitry for regulatory and carrier certification as a radio component. Cellular modules must be integrated into another device with antenna connectors, a stable power supply, a SIM Holder or SIMIc, and standard connectivity to be considered a modem.

A socket modem or embedded modem includes a cellular module and all circuitry and connectors required for operation. These units can be fully certified for use on cellular networks by carriers and regulatory bodies.











# CellBridge™ Global LTE Modems





- Cortex M4
- USB/Serial Connectivity
- Ryton Enclosure
- Input Voltage 7-28Vdc
- 2.6" x 3.75" x 1.2"



#### LTE910T3 v20.00

- USB/ Serial Connectivity
- Aluminum Enclosure
- Input Voltage 5Vdc
- 5.2 " x 2.35 " x 1.8"

# LTE400AP v20.00

- Arm9 Linux
- Ethernet Serial / USB Connectivity
- Aluminum Enclosure
- Input Voltage 7-26Vdc
- 3.15 " x 4.27 " x 1.18"

Available Now! PTCRB, AT&T, Verizon, ISED, FCC and Red Certified CellBridge™ LTE Modems Common Features

LTE CAT M1/NB2, End Device Certified, Low Power, Telit OneEdge Tools







# Benefits of CellBridge™ Technology

Benefits of adding CellBridge™ cellular technology to your products include:

- Global Cellular Coverage (Via 4G LTE CAT-M1 w/ 2G fallback or NB-IoT)
- Janus device certifications decrease "time-to-market"
- New Revenue Streams/Increased Revenue (via data service solutions)
- Product Health and Location Information
- Modem Reliability (rigorous design, certification and processing criteria)
- Wireless Product Security (via Telit OneEdge Platform)
- Update End Products and Cellular Devices Remotely
- Inclusive Janus service & support packages make deployment hassle free







# **End Device and RED Certifications**

## What is North American End Device Certification of a Modem?

End device certification simply means that a customer can source carrier SIM cards with a product model number and begin using their end product immediately. There are (generally) no other regulatory or carrier certification requirements as long as customers follow the published guidelines for modem integration.

# What is RED Certification?

The radio equipment directive 2014/53/EU (RED) establishes a regulatory framework for placing radio equipment on the market. It ensures a single market for radio equipment by setting essential requirements for safety and health, electromagnetic compatibility, and the efficient use of the radio spectrum.







Janus CellBridge™ modems are based on the Telit ME310G1-WW and ME910G1-WW modules with Telit's OneEdge® tools. The CellBridge™ products give customers unmatched connectivity and operational features and functions at an affordable price.

- Telit IoT AppZone
- **Lightwave M2M**
- Telit simWISE™
- Telit's Connection Manager
- **Location services**





# LTE Global Connect Modems

# **Coming Soon!**



#### LTE310mPCle v1.00

mPCle Device
Currently in Development



#### LTE310USB v1.00

USB Device Currently in Development

# **CellBridge™ LTE310SMT Modems Common Features**

LTE CAT M1/NB2, End Device Certified, Low Power, Telit OneEdge Tools







# Buying a Cellular Module versus a Cellular Modem

As a general rule, customers that deploy between 1 to 50k units within 24 months should choose **pre-certified cellular modems**.

Several factors advocate that modems are more appropriate for most customers:

- **Time to market.** Modems will get customers to market 60% to 80% more quickly. The average length of a cellular module integration project is 24 months. Average for a precertified modem is 6-12 months.
- Engineering time. Cellular integration requires a great deal of time and resources.
- Carrier and regulatory certification is complex and time-consuming. Simple certifications cost between \$20k to \$50k. Module manufacturers, on average, update firmware two to five times per year and all updates must be certified.
- Modem experience and expertise. Customers can leverage the specialty circuit design, software design, and certification knowledge base of their modem developer. Module suppliers do not have the integration experience as a modem developer/manufacturer.









# Why Should Customers Buy Janus End Device Certified Modem Products?

- Wide selection of form factors and specifications for ease of integration into any application
- Low cost consider all components and integration costs along with variety of modem options
- End Device Certifications for North America No conformance worries
- Radio Equipment Directive (RED) certification for Europe and beyond
- All our products are designed and manufactured in our facilities in Chicago, Illinois.
- All our products are open platform (no mediating software) for maximum engineering flexibility
- Janus has exceptional technical and customer support. Just ask any of our current customers!







# Who Uses Janus Products and Services

- Companies with little or no wireless experience whose products or services would benefit from global wireless connectivity
- Companies that need a quick and easy wireless implementation
- Companies with products that currently incorporate a wireless solution going into product redesign
- Companies with low volume demand that might not be able to achieve PTCRB, carrier, FCC, CE, or other certifications due to great expense
- Companies that might require engineering assistance







# **Application Examples**

<b>Customer Application</b>	Janus Product	Solution
Parking Kiosks	CF Embedded cellular Modems	End device certified Modem mounted on customers PCB to control Credit card Transactions. Can choose CF modem for Category (high bandwidth/low bandwidth) and Carrier (AT&T, Rogers, Verizon, etc.)
Oilfield Gateway	CF Embedded cellular Modem	End device certified Modem mounted on customers Gateway PCB to monitor and control oilfield equipment. Can choose CF modem for category (high bandwidth/low bandwidth) and Carrier (AT&T, Rogers, Verizon, etc.)
Agricultural Application Monitoring	T3 Cellular Terminal	Certified terminal used for sensor monitoring/data telemetry in outbuildings (barns, coops, etc.)
Water Monitoring	T2 Cellular Gateway	Certified Gateway w/Cortex M4 Processor used to monitor water flow in conjunction with water meter
Satellite Gateway	XF Embedded Cellular Modems	End device certified modems used in satellite based gateways for fortune 500 companies. Cellular channel used for redundant data transport.





# Janus Website



Email Us | Shop Now!

630-499-2121

**POTSwap** 

Support

Store

Contact Us

Solutions

- General Navigation
- Product Pages
  - Documentation
  - Downloads
  - App Notes, Technical Papers, etc.
- Media
- Support
- Contact Us
- Partners
- Janus Store

www.janus-rc.com

#### CellBridge™ Global Surface Mount (LGA) Socket Modem

- · Carrier and Regulatory Certifications
- 89 LGA Pads
- 26mm x 35mm
- Global CAT-M1/NB-loT with 2G Fallback
- · Available in GNSS or Non-GNSS Versions
- Telit OneEdge® Tools
- · Samples Available

CellBridge™



JANUS REMOTE

STAY CONNECTED







#### Quick Links

- What We Do Presentation
- CellBridge Presenattion Find Product by Carrier
- Product Roadmap
- Gateway Products Overview
- CF Plug-In Comparison
- XF Plug-In Comparison
- Verizon FOTA App Note



BROWSE

STORE

Our New LTE310 SMT Modem - Click Here

View/Buy Janus Products at Digi-Key SPECIAL OFFER - POTSwap LTE Kits & AT&T Voice Service **GNSS RTK Solutions** 

Verizon Mandatory FOTA Requirements App Note

End Device Certified IoT Hardware Solutions

#### LTE 4G POT Swap



- Cellular Replacement for Copper Phone Landlines
- Aluminum Enclosure
- Size: 6.5" x 5.2" x 1.2"
- Temp Range: -40°C to 60°C
- Input Voltage: 7 to 15 Vdc
- 4G with 3G fallback if needed
- Voice Over Cellular

LTE 4G Info Carrier Release Dates

#### Embedded Cellular CF Plug-In Series



- Common Footprint (CF) Dealgn
- PCB Mount
- Size: 2.5" x 1.4" x 0.325"
- Temp Range: -40°C to 85°C Input Voltage: 3.0 to 5.25Vdc
- LTE, HSPA+, EVDO, CDMA

#### Read More

Buy at Digi-Key LTE910CF

#### Embedded Cellular XF Plug-In Series



- Industry Standard 20-pin
- Connector Footprint Design
- PCB Mount
- Size: 1.14" x 1.3" x 0.256"
- Temp Range: -40°C to 85°C
- Input Voltage: 3.5 to 5.5 Vdc
- LTE, HSPA+
- Read More

Buy at Digi-Key ITE910XF Modems

#### CellBridge LTE310SMT v1.00 SMT Modem



#### CellBridge™

- 89 Pad LGA PACKAGE
- 26mm x 35mm
- Lowest Modern Total Cost of Ownership (TCO)
- Ships in Carrier Tape/Reel
- Low Power Design
- Tellt OneEdge Ready
- Read More





# **Janus Contact Information**

### **SALES CONTACTS**

### Dave Jahr

Corporate Office | Business Development Sales – East Coast djahr@janus-rc.com Direct: 630-499-2124

# Gordon Olp

Corporate Office Inside Sales – West Coast golp@janus-rc.com 630-499-2120

# Libby Olp

Corporate Office Sales Support lolp@janus-rc.com 630-499-2121

### **ENGINEERING CONTACTS**

# Steve Overmyer

Senior Design Engineer sovermyer@janus-rc.com Direct: 630-499-2129

## **Clive Turvey**

Senior Design Engineer cturvey@janus-rc.com Direct: 630-499-2127

### Tom Heck

Senior Design Engineer theck@janus-rc.com

### **Bill Borton**

Design Support bborton@janus-rc.com Direct: 630-692-2468

# **MARKETING CONTACTS**

### Nancy Young

Marketing Project Manager nyoung@janus-rc.com 630-851-4722 x4253



